
KOHL®




PALISADE FENCE

FENCING BALUSTRADE BY KOHL.

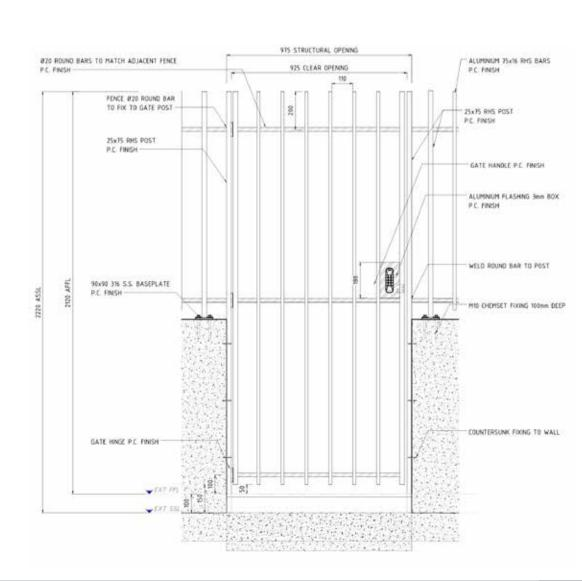
PALISADE FENCE

Designed to provide an elegant and stylish alternative to common security fences.

Kohl's **Palisade Fence** will perform to all design requirements, without compromising on the standard of quality or aesthetic appeal.









Complete Single System

Engineered to any design requirements: Concealed fixings and Aluminium Frame create a subtle yet strong design.

Customise to suit your project

Material type and finish, system design and system size.



Palisade Fence: Aluminium vertical bars, concealed fixings.

Exceptional Safety Rating

Cyclone rated: Engineered to Terrain 2, wind region D and Exceeds Australian Building standards and BCA requirements.











Customise: Vertical Bar

Choose from our timeless and sleek range or ask for a tailored design for your unique project.

Slim



Squared



Fence Systems

The Breeze

The Breeze is a timeless slatted profile at the forefront of inconspicuous safety.

Custom Flatbar

To match as Specified flatbar fence profiles

Palisade Fence

Kohl's Palisade Fence will perform to all design requirements, without compromising on the standard of quality or aesthetic appeal.







Kohl is an Australian owned and operated company. Servicing the commercial high rise and domestic market, specialising in custom made designs.

